FOOTHILL COLLEGE STYLE GUIDE

- 2 Introduction
- 3 Logo: Official College Logo
- 4 Logo: Athletics Logo
- 5 Logo: Do's and Don'ts
- 6 Logo: Clear Space
- 7 Logo: Divisions, Departments, and Programs
- 8 Logo: President's Seal
- 9 Color Palette
- 10 Color Strategy
- 11 Color Strategy Samples
- 12 Typography
- 13 Academic Layouts
- 14 Imagery: Photography
- 15 Imagery: Illustrations
- 16 Social Media
- 17 Social Media: Tone
- 18 Social Media: Logo & Profiles
- 19 Social Media: Icons, Hashtag & Image Sizing
- 20 Promotional Products

foothill.edu/marketing

INTRODUCTION

Foothill College was founded in 1957 as the first of two colleges in the Foothill-De Anza Community College District. The 122-acre campus, located in the city of Los Altos Hills, serves the communities of Los Altos, Los Altos Hills, Mountain View and Palo Alto. The college is known for its award-winning architecture, designed by architect Ernest Kump and landscape architect Hideo Sasaki.

Students can choose from associate degree programs, certificate programs and a dental hygiene bachelor's degree, or choose to take classes in preparation for transfer to another college or university. Each year, the college awards more than 400 associate degrees and 200 career certificates. In the past five years alone, more than 3,000 Foothill students have transferred to the CSU and UC systems.

The Foothill College brand is rooted in four core values: equity, student success, trust and sustainability. Our branding is essential to the Foothill College experience and ensures a consistent look and feel across all touch points. This guide is provided to keep the brand focused and unique.

The Foothill brand is broken into two groups: academic and student life/ outreach. Please note that though there are two distinct styles, there is still only one overall brand.



Official Foothill College Logo

The Foothill College logo is the most prominent representation of our campus, staff and students. It is a valuable asset that should be used consistently in the proper, approved forms. The acorn is the official logo for all outward-facing, academic, outreach and student services-related materials.

"For every mighty oak there was a nut that stood its ground."

The logo's acorn shape symbolizes new beginnings, rebirth, and the potential for growth. Foothill College is the seed of change in every student. The shield-shaped icon features a modern flat design, and the acorn cap serves as a reference to our innovative Asian-Pacific architecture. Bold uppercase typography conveys a strong, confident presence. It features the college font, Brandon Text, which was chosen for its superior legibility in both print and digital formats, as well as its distinguished character. To make it truly unique, the logo is customized with soft squared serifs for a prestigious and academic spirit.

Main Long Stack



















Athletics & Student Clubs

Footsie the Owl is the official Foothill College mascot. The owl logo should be used for sports teams and student clubs only. Student clubs and sports teams may choose to personalize the Foothill College logo by adding their club name to the right. The sport or club name should be Brandon Text Medium font, center-aligned, all caps, and in black or red. The owl cannot be adorned (glasses, necklace, etc.), edited, recolored, or otherwise manipulated in any way.









Do

- · Default to the black and red, main logo for white backgrounds
- Default to the inverted (white), main logo for color backgrounds
- Use the horizontal logo with address when the piece is for external audiences and does not already list the address
- Use the owl logo for athletic and student events ONLY

Don't

- · Alter logo colors, position of elements or typeface
- · Skew the logo
- · Add accessories, such as a hat or glasses
- Use a drop shadow
- Combine with another logo
- Use the logo as a repeated pattern
- Seperate the acorn from the Foothill College text
- Use the logo on a background that doesn't give it contrast















Clear Space

Please observe the clear space around the logo to maximize the visual effectiveness. Nothing should intrude into the clear space. Clear space is developed from the height of the acorn, as indicated by the "x."





Divisions, Departments, and Programs

College divisions, departments, and programs may choose to personalize the Foothill College logo by adding their name below or to the side of the horizontal acorn logo. Name should be Brandon Text Medium font, flushed left, all caps, and in Foothill Red.

If you would like to have a department or program logo created, please contact the Marketing Department.

Examples





President's Seal

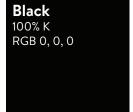
The president's seal logo should be used on official academic materials only (e.g. transcripts, diplomas, etc.). There are no exceptions.



Primary Colors

Foothill Red

PMS 187 CMYK 7, 100, 82, 26 RGB 166, 30, 47 #A61E2F



Foothill Yellow

PMS 123 CMYK 0, 19, 89, 0 RGB 255, 200, 46 #FFC82E

COLOR PALETTE

Color is a vital element of our brand identity. The Foothill College color palette includes primary, secondary and tertiary palettes. The primary color of our brand, Foothill Red, is our most significant visual identifier. Use the tertiary colors sparingly (such as in charts) and never in lieu of the primary colors.

Secondary Colors

Cool Gray

PMS Cool Gray 2 CMYK 5, 3, 5, 11 RGB 208, 209, 206 #D0D1CE

Cream

PMS 7501 25% CMYK 0, 3, 14, 5 RGB 242, 231, 209 #F2E7D1

Tertiary Colors

Orange

PMS 152 CMYK 0, 57, 100, 0 RGB 229, 114, 0 #E57200

Blue

PMS 2925 CMYK 70, 30, 0, 0 RGB 68, 149, 209 #4495D1

Green

PMS 369 CMYK 68, 0, 100, 0 RGB 88, 185, 71 #58B947

COLOR **STRATEGY**

Outreach

Marketing materials that are intended for outreach to external audiences should mostly use the Foothill Red and Foothill Yellow. This palette is warm, cheery and inviting to potential students and community members.

Academic

Materials that are more academic in nature, such as promoting a specific class or reminding students to take placement exams, should have a more professional, muted tone.

When selecting colors for these types of projects, utilize white backgrounds, and select one of two color combinations. Tertiary colors should be used sparingly when extra colors are needed (charts for example).

Foothill Yellow, Cool Grey, and Cream should not be used in the same combination.

PRIMARY COMBINATION





COMBINATION FOR OUTREACH MATERIALS







+ optional tertiary



PRIMARY COMBINATION FOR ACADEMIC MATERIALS







+ optional tertiary



SECONDARY COMBINATION FOR ACADEMIC MATERIALS







+ optional tertiary




COLOR **STRATEGY SAMPLES**

Outreach Examples



Academic Examples





TYPOGRAPHY

The Brandon Text font has been carefully selected for Foothill College print communications.

In instances where Brandon Text is unavailable, Foothill's default font is Helvetica. Helvetica should never be used in conjunction with Brandon Text and should be used only when licenses for Brandon Text are not available.

Brandon Text Light
Brandon Text Regular
Brandon Text Regular Italic
Brandon Text Medium
Brandon Text Bold
Brandon Text Black
Brandon Text Black Italic

LAYOUTS

Academic print materials should have a consistent visual identity.

- Heading text should be 16-20 point, bold or black weight, and either Foothill Red, Foothill Yellow, white, or black color.
- Subheading text should be 12-14 point, bold weight, and either Foothill Red or black color.
- Body text should be 10-11 point, regular weight, and black color.
- · Use blocks of red color for titles, large sections of text, and dividers.
- Use blocks of grey color for additional information or contact information.
- · Make the call-to-action or website URL larger and bolder than other body text.
- Stray away from round shapes. Instead, use rectangles and thick lines.
- · When in doubt, align text to the left.



Nis aspellendi quat. Lupturi tibusae porepro eic to ius, aut que nimus ditio. Picitio. Unt volorporibus quiderum quise nonserunt evelest voluptas magnis vellitb usaepel lorior si inis pro dicatis sin cor rem ent cos esto. Us pelendicis apelit veles et et aut pa poris poriatio. Itas aut moluptae aut in nihil moloribus dolo es as volor aut omnimo te experspient volorror seque volorem ut am, ilibus reptatur as dolut venihit, totatis nos dolupta ipsae et adi nis quostius aborrorum qui quis dolorem.

Et et magnimilia vel illesedis velitem utemporernam assite di ad maxim quodis et excerum dolum sunt id unt ullab intia volum re con corehen delectur sitatur sus imi, officiis aut quiatus non nonse-ces estibus, si am coribus molenimus ad ut que qui odipit exerum sed quatio magnianto quiae post, sequist, si acessin con non consequi istionseque volut facipic tem quam quis quiati solor maionem sit esero quasperatus, commoluptus non conseditas in eur wei fliori not maionem sit esero quasperatus, commoluptus non conseditas mais in eur wei fliorim valentus et doubit usan-daecto consequipatis volor rest, et harchit lamassi con seur alimin explaci ilitae non nonsenti simustibus doluptate conse consed quamet officitiam sitatiore nonsequunti volut aut renis re idit amenia apit, cus pratinctem dolorep tatureped minvern atendenihil et fuga. Et etur?

Olut vero invelig nisitio. Et et autet, sum quia quasped quo et quatis endi cone velitin cienim vellab

Aquis voles que doluptata suscimpor aut rem quia ape experibus, natur, omnimol eceribusant do-

Nati ne pere paruptati optur? Ga. Ut fugiae volorrum restia dolliqui a volupta tianditaspis et molum, tempores millabo. Et a inveliqui doluptiaerum event odissum aborum nis nus dici cum, tenet utate es nia qui doluptur sim nos adit, sumendi pienime ndantiis sam estorem porerfe ruptatem voluptur es iniq qui dovojum sin mos auto, sainem premier inatina saine socie in pore le ropater volupter. Sumi pisuntibus quide same nonsequi iandis dia voluptae. Itae velique dolupta tiandit od magniam eos dendebisto con re maximaio volorio nsequi cone nonem quissit, cuptatia que quaeprae. Gia doluptatem. Iquis dus mo omnim sequia a volupta quosae laute que nonsequi omniminis ad estrum dolores ex et ellecae stiusapitis iduscid enditas eatioribus, sim fugitis dolum reptatiam esciatendel

Ditis et aboriscium quam, sam, cusdam earum duntio blabo. Olest quisquos ut ate et excea dus, ut unti de dem. Neque in nesecae. Orerior uptaquae. Et im faccumqui voluptur, consereri odit

Title Department Foothill College

12345 El Monte Road, Los Altos Hills, CA 94022 | 650,949,7777 | footbill.edu



QUICK QUESTIONS at the Counseling Center

Mondays-Thursdays, June 27-September 1

10 AM-3:30 PM | Room 8302 | Counseling Center

Get answers to your quick counseling-related questions. Counselors will answer your questions and help ensure that you're on track to achieve your educational goals.

Each session will last about 15 minutes and may include:

· Help with selecting courses for the upcoming quarter · Answering general and brief questions

Counselors may refer students to an appointment if necessary. First come, first served. No appointment is Please note items such as those listed below are not suitable for Ouick Ouestions and instead a Counseling appointment is

- necessary: Financial aid ed plan
- Academic/progress probation
 Course evaluations from
- multiple colleges
- Planning a year-long ed plan
 Schedule online at foothill. edu/counseling/counselappt or call 650.949.7423

foothill.edu/counseling



Name

Department

650,949,7000 email@foothill.edu

footbill.edu

12345 EL MONTE ROAD, LOS ALTOS HILLS, CA 94022

In addition to completion of a high school diploma or equivalent, and a grade-point average of 2.5 or higher all college-level coursework, you must earn a grade of ro better in the following prerquisite course, all of wh

- BIO 40A, 40B and 40C or equivalen

- ENGL 1A or 1AH or 1S/1T or ESLL 26 ENGL 1B or 1BH

- HUTH 21 or equivalent
 MATH 10, PSYC 7 or SOC 7 or equivale
 PSYC 1 or equivalent
 SOC 1 or equivalent
 A multicultural or ethnic studies course
- A multicultural or ethnic studies course
 Additionally, you must complete the CSU General
 Education Breadth Requirements Pattern or the
 Intersegmental General Education Transfer
 Curriculum (IGETC) Pattern.





foothill.edu/dentalhygier Dental Hygiene Clinic Room 5312

650.949.7538



foothill.edu f **y** ⊚ in

#iamfoothill





Financial Aid Drop-in Hours

Monday: 10-11 AM & 1-2 PM

Tuesday: 8-9 AM

Wednesday: 1-4 PM Thursday: 8-9 AM Friday: No drop-ins Room 8100

foothill.edu/aid 650.949.7245

fhfinancialaidoffice@foothill.edu

12345 EL MONTE ROAD LOS ALTOS, CA 94022

IMAGERY

Photography

Foothill College photography should have a bright, cheerful tone and must showcase an authentic, honest depiction of the campus and student life. Our brand relies on large, color-rich photos of students studying or interacting with each other.

It is important to use photos of actual Foothill students and to include a diverse student population (race, gender, style, age, etc.). Stray from using imagery in which students are looking directly at the camera, unless it is for a specific use (i.e. student success stories). Photos should not look staged.


You can access a gallery of Foothill-approved photography online at foothillcollege.smugmug.com.














IMAGERY

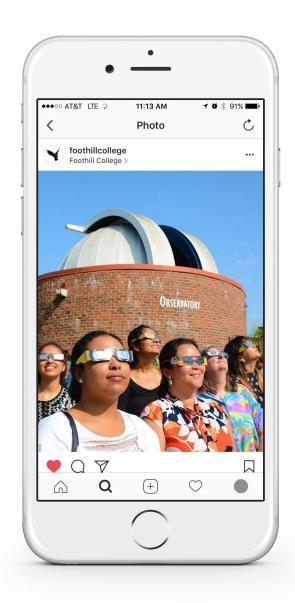
Illustrations

A unique and fun component of the Foothill College brand is the use of illustrations or "doodles." Illustrations should be playful and used primarily for outreach materials.



Social media should be part of a broader communication strategy. Consider the following questions, ideally before you launch a new channel, but even when it is already established:

- What do you hope to achieve?
- Who is your audience?
- What channels would reach them most effectively?
- Do you have the resources and commitment to run these channels well?
- Are other related departments already doing something similar?
- Do you need multiple channels?
 Would fewer, stronger channels be better?



Tone

Maintain a professional tone when posting content. Post only meaningful and respectful comments. Do not write anything about a member of the college community or other schools that could be construed as slanderous or offensive. Remember that what you post on the Internet can be shared with just about anyone and will be archived for years. Carefully consider content before you post!

Write as if you are a having a conversation with someone, but a professional one. Instead of, "what up peepz? partay 2nite on da library quad," post something more along the lines of, "Hey, everyone! We're having a party for our evening students tonight 8 p.m. - hope to see you there!" Content should be kept short and sweet, ideally one-two sentences and a link.

The tone used when posting on social media should be formal, yet friendly. Be approachable and responsive:

- Use inclusive language (us, we, you)
- Talk like a person, not a machine or a press release
- Be honest and sincere
- Be expressive when appropriate. ("Cool." "Great news!")
- Find opportunities to naturally build engagement hooks into your posts





Logo and Profiles

Use of the Foothill College logo is reserved for the official college social media pages and profiles and their respective profile images. Departments and programs are encouraged to use the logo as a profile image to increase brand awareness.

To strengthen the college's brand and identity in social media, use Foothill College in your profile name (i.e. Foothill College Student Government versus Student Government). Programs or clubs that are not recognized as official organizations may not use the college's name, logo or any other college marks.





Icons

Use the social media icons to the right in either red or black, available through the marketing department.

Hashtag

When posting on social media encourage the use of the hashtag #iamfoothill for identifying collegerelated posts.

Image Sizing

Facebook:

Profile 180 x 180 px Cover 828 x 315 px Image 1200 x 630 px

Instagram:

Profile 110 x 110 px Upload 1080 x 1080 px

Twitter:

Profile 400 x 400 px Header 1500 x 500 px Photo Stream 440 x 220 px





PROMOTIONAL PRODUCTS

When using the Foothill College logo on promotional products (tees, pens, pins, bottles, tablecloths, etc.), consider the three orientations of the logo. The main logo is the default logo. However, there are situations that require use of the other two orientations.

For example, use the stack logo on square and round objects, such as buttons or tees. Be sure to center this logo. Use the long logo on elongated, thin objects, such as pens.

The acorn logo must be used on all promotional products. The logo cannot be recolored or altered in any way. Black or red items are to be imprinted with the white one-color logo. White or grey items can be imprinted with either the two color (red & black) logo or one-color black logo. Order items that are red, black or gray.

ON RED:



ON BLACK:



ON WHITE:



ON GRAY:









₱ FOOTHILL COLLEGE

QUESTIONS

For general questions about how we work, logo downloads, and more visit our site:

foothill.edu/marketing

For questions regarding the use of the college brand, logos, etc. please contact:

Jerry Robredo Graphic Design and Communications Coordinator

650.949.7395 robredojerry@foothill.edu

